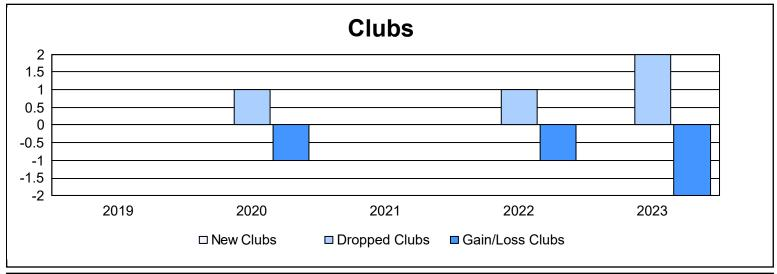
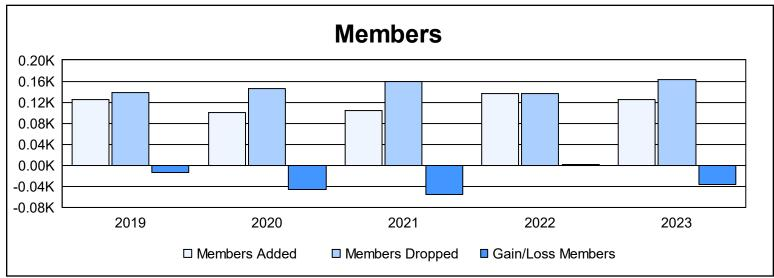
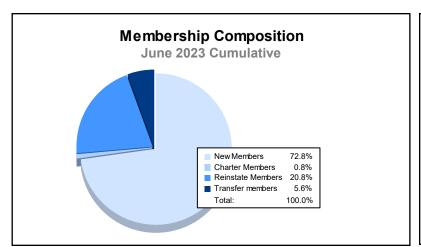
District 25 C

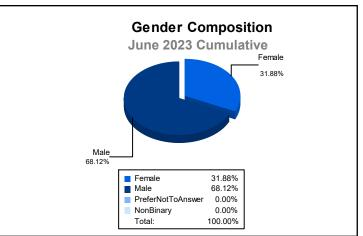
As of June 2023 Cumulative

Year	New Clubs	Dropped Clubs	Gain/ Loss Clubs	New Members	Charter Members	Reinstate Members	Transfer Members	Total Member Added	Total Members Dropped	Gain/ Loss Members
2018-2019	0	0	0	114	0	6	5	125	138	-13
2019-2020	0	1	-1	85	2	7	6	100	146	-46
2020-2021	0	0	0	84	0	15	5	104	159	-55
2021-2022	0	1	-1	122	0	8	7	137	136	1
2022-2023	0	2	-2	91	1	26	7	125	162	-37
Average	0	1	-1	99	1	12	6	118	148	-30









MBR0065 Page 2 of 2 3/6/2024 2:30:53PM